

301 CONCORD STREET

PAWTUCKET, RI

FOR LEASE | 2,000 SF - 15,800 SF AVAILABLE ON 9.02 ACRES



PROPERTY SUMMARY



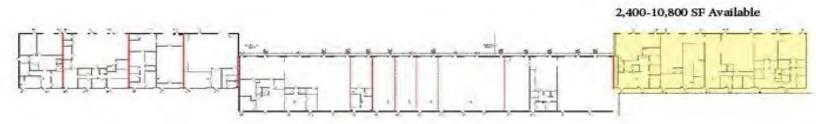
PROPERTY HIGHLIGHTS

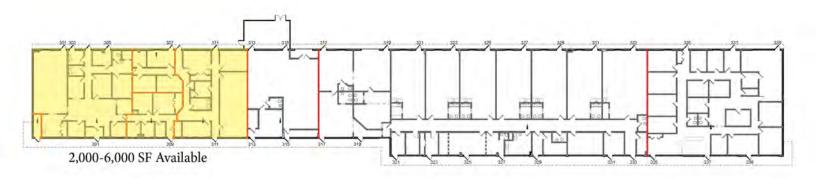
- 6 GROUND LEVEL DOORS (EXPANDABLE)
- CITY/WATER/SEWER
- 16' CLEAR HEIGHT
- VISIBILITY FROM I-95
- EASY ACCESS TO HIGHWAY

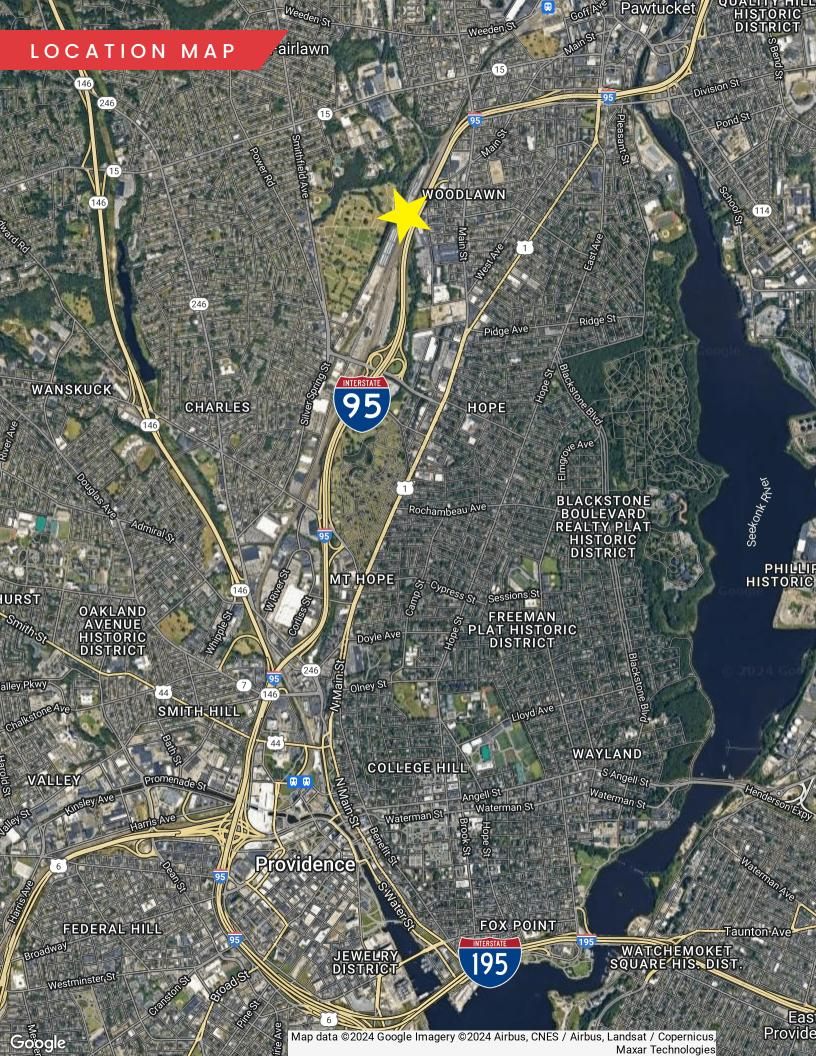
OFFERING SUMMARY

| Lease Rate: | | MARKET |
|-------------------|----------------------|------------|
| Available SF: | 2,000 - 16,800 SF | |
| Contiguous Space: | 2,000 SF - 10,800 SF | |
| Lot Size: | | 9.02 Acres |
| Building Size: | | 66,400 SF |
| DEMOGRAPHICS | 3 MILES | 5 MILES |
| Total Households | 9,775 | 75,165 |
| Total Population | 23,952 | 193,604 |
| Average HH Income | \$51,964 | \$58,414 |









301 CONCORD STREET

PAWTUCKET, RI

FOR LEASE | 2,000 SF - 15,600 SF AVAILABLE ON 9.02 ACRES





We obtained the information above from sources we believe to be reliable. However, we have not verified its accuracy and make no guarantee, warranty or representation about it. It is submitted subject to the possibility of errors, omissions, change of price, rental or other conditions, prior sale, lease or financing, or withdrawal without notice. We include projections, opinions, assumptions or estimates for example only, and they may not represent current or future performance of the property. You and your tax and legal advisors should conduct your own investigation of the property and transaction.

